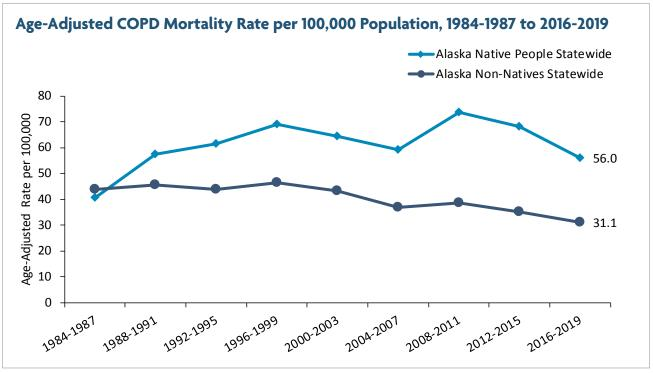
COPD Mortality





Data Source: Alaska Division of Public Health, Alaska Health Analytics and Vital Records Section Table C-35

Definition

Chronic obstructive pulmonary disease (COPD) mortality is the rate of death due to COPD per 100,000 population. COPD deaths include ICD–10 codes J40–J47.

Related Objectives

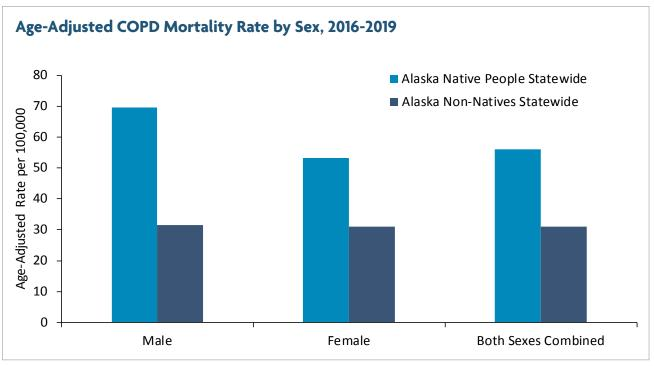
Reduce deaths from COPD in adults to 107.2 per 100,000 population. - HEALTHY PEOPLE 2030, OBJECTIVE RD-05

Summary

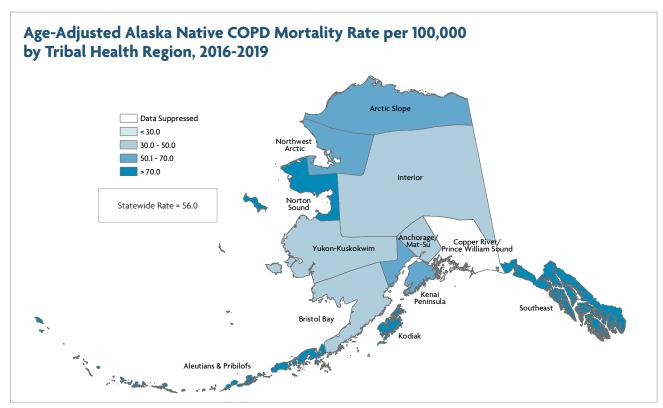
- » During 2016–2019, COPD was the fifth leading cause of death among Alaska Native people, with a mortality rate of 56.0 per 100,000. This was significantly higher than among Alaska non-Natives (31.1 per 100,000).
- » COPD mortality rates among Alaska Native people appear to have increased since 1984–1987.
- » COPD mortality rates varied by Tribal health region, ranging from 56.0 to 116.8 deaths per 100,000.

COPD Mortality





Data Source: Alaska Division of Public Health, Alaska Health Analytics and Vital Records Section Table C-36



Data Source: Alaska Division of Public Health, Alaska Health Analytics and Vital Records Section Table C-37

Mortality

COPD Mortality



Table C-35: Age-Adjusted COPD Mortality Rate per 100,000 Population, 1984-1987 to 2016-2019

	Alaska Native People Statewide		Alaska Non-Natives Statewide	
	Deaths	Rate	Deaths	Rate
1984-1987	49	40.7	194	43.7
1988-1991	78	57.3	251	45.7
1992-1995	89	61.4	304	43.8
1996-1999	113	69.1	373	46.5
2000-2003	123	64.4	430	43.3
2004-2007	129	59.1	463	36.9
2008-2011	174	73.5	565	38.7
2012-2015	183	68.0	607	35.2
2016-2019	229	56.0	635	31.1

Table C-36: Age-Adjusted COPD Mortality Rate by Sex, 2016-2019

	Alaska Native People Statewide		Alaska Non-Natives Statewide	
	Deaths	Rate	Deaths	Rate
Male	117	69.6	308	31.6
Female	112	53.1	327	31.0
Both Genders Combined	229	56.0	635	31.1

Table C-37: Age-Adjusted Alaska Native COPD Mortality Rate per 100,000 by Tribal Health Region, 2016-2019

	Alaska Na	Alaska Native People		
	Deaths	Rate		
Aleutians & Pribilofs	5*	116.8		
Kodiak Area	7*	101.6		
Norton Sound	24	89.1		
Southeast	40	74.1		
Kenai Peninsula	13*	64.5		
Arctic Slope	9*	55.6		
Northwest Arctic	11*	54.2		
Anchorage/Mat-Su	63	46.4		
Interior	19*	41.2		
Bristol Bay	8*	36.5		
Yukon-Kuskokwim	23	35.0		
Statewide	229	56.0		

Note: Rates based on fewer than 20 cases are not statistically reliable and should be used with caution. Number and rate not reported for <5 cases.

Data Source: Alaska Division of Public Health, Alaska Health Analytics and Vital Records Section